California Cap-and-Trade Program, and Québec Cap-and-Trade System August 2018 Joint Auction #16

Summary Results Report

Background

The California Air Resources Board (CARB) and Québec's ministère du Développement durable, de l'Environnement et de la Lutte contre les changements climatiques (MDDELCC)¹ held a joint auction of greenhouse gas (GHG) allowances on August 14, 2018. The auction included a Current Auction of 2016 and 2018 vintage allowances and an Advance Auction of 2021 vintage allowances. The information provided in this report is a balance between the need for program transparency and protection of information about individual qualified bidders' market positions.

Prior to the certification of the auction, CARB and MDDELCC staff and the independent Market Monitor carefully evaluated the bids and determined that the auction process and procedures complied with the requirements of the California and Québec Cap-and-Trade Regulations (the Regulations). As provided below, the Market Monitor made the following determination:

The Market Monitor found that the auction was cleared consistent with the auction clearing rules in the Regulations and appropriate economic logic. The Market Monitor confirmed the clearing price and clearing quantities by qualified bidder for the Current Auction of 2016/2018 vintage allowances and for the Advance Auction of 2021 vintage allowances. The auction algorithm correctly applied requirements of the Regulations covering the bid guarantee. The Market Monitor did not observe any breaches of security or communication protocols.

The Market Monitor recommends that CARB and MDDELCC approve the August Auction results.

Auction proceeds figures are not shown in this report because of the exchange rate process for determining final auction proceeds in a joint auction. Winning bids are submitted in one of two currencies – U.S. dollars (USD) or Canadian dollars (CAD). After receiving payment from the winning bidders, and using instructions from the linked jurisdictions (California and Québec), the Financial Services Administrator will exchange some amount of currency at then-prevailing market rates prior to transferring the auction proceeds to the jurisdictions.

The Financial Services Administrator will distribute auction proceeds to the jurisdictions after all qualified bidder payments are received. The jurisdictions will receive auction proceeds by September 10, 2018. As provided in the California Cap-and-Trade

¹ Ministry of Sustainable Development, Environment and the Fight against Climate Change.







Regulation, sellers who consigned allowances in this auction will be paid the auction settlement price in USD for every consigned allowance sold. Information regarding jurisdiction-specific auction proceeds will be published after the auction is final.

California must receive auction proceeds only in USD. Québec must receive auction proceeds only in CAD. Thus, the total amount of auction proceeds received by the jurisdictions from the sale of allowances may be higher or lower than the auction settlement price multiplied by allowances sold depending on the prevailing exchange rates in effect at the time of currency exchange prior to the distribution of auction proceeds. Each jurisdiction will separately post information on September 10, 2018, providing the final amount of proceeds transferred.

Auction Results

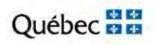
The first table below provides key data and information on the results of the auction. The second table provides qualified bid summary statistics from the auction. Please see Explanatory Notes after the list of qualified bidders for descriptions of all summary information.

Table 1: Auction Results for August 2018 Joint Auction #16

	Current Auction			Advance Auction
	2016 Vintage	2018 Vintage	Total Current	2021 Vintage
Total Allowances Available for Sale	15,884,252	63,537,013	79,421,265	9,401,500
CA Entity Consignment	-	24,630,918	24,630,918	-
CARB	13,951,548	31,175,277	45,126,825	8,020,000
MDDELCC	1,932,704	7,730,818	9,663,522	1,381,500
Total Allowances Sold at Auction	15,884,252	63,537,013	79,421,265	9,401,500
CA Entity Consignment	-	24,630,918	24,630,918	-
CARB	13,951,548	31,175,277	45,126,825	8,020,000
MDDELCC	1,932,704	7,730,818	9,663,522	1,381,500
Total Qualified Bids Divided by	Total Allowances	Available for Sa	ale 1.22	1.45
Proportion of Allowances Purchased by Compliance Entities 91.6%				75.3%
Herfindahl-Hirschman Index	584	584		1281







Qualified Bid Summary Statistics

All Qualified Bid Summary Statistics are determined in USD including all bids submitted in USD and CAD. The CAD equivalent of the USD Qualified Bid Summary Statistics is based on the Auction Exchange Rate. USD statistics are converted into CAD in whole cents to be able to compare statistics on a common basis.

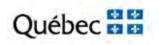
Table 2: Qualified Bid Summary Statistics for August 2018 Joint Auction #16

	Current 2016/2018 Vintage		Advance 2021 Vintage	
	USD	CAD	USD	CAD
Auction Reserve Price	\$14.53	\$19.09	\$14.53	\$19.09
Settlement Price	\$15.05	\$19.77	\$14.90	\$19.57
Maximum Price	\$54.27	\$71.29	\$22.41	\$29.44
Minimum Price	\$14.53	\$19.09	\$14.53	\$19.09
Mean Price	\$15.80	\$20.75	\$15.07	\$19.80
Median Price	\$15.04	\$19.76	\$15.35	\$20.16
Median Allowance Price	\$15.25	\$20.03	\$14.96	\$19.65

Auction Exchange Rate (USD to CAD) 1.3136







List of qualified bidders for the August 2018 Joint Auction #16

A qualified bidder is an entity that completed an auction application, submitted a bid guarantee² that was accepted by the Financial Services Administrator, and was approved by CARB or MDDELCC to participate in the auction. Qualified bidders may or may not have participated in the auction.

CITSS Entity ID	Entity Legal Name
QC2101	1443635 Ontario Inc
CA1368	Abatement Capital, LLC
CA1185	Aera Energy, LLC
CA1019	Air Liquide Large Industries U.S., LP
CA1561	AltaGas Power Holdings (U.S.), Inc.
QC1724	Bell-Gaz Itée
CA2759	Bellus Ventures II, LP
CA1913	BP Products North America, Inc.
QC2193	Bridgestone Canada Inc.
CA1108	California Resources Elk Hills, LLC
CA1201	CalPortland Company
QC1491	CGC Inc.
CA1075	Chevron U.S.A., Inc.
CA1288	City of Cerritos
CA1732	City of Long Beach, Gas and Oil Department
CA1443	City of Los Angeles, Department of Airports
CA1166	City of Vernon, Vernon Public Utilities
CA1408	ClimeCo Corporation
QC1901	Coopérative de solidarité Carbone
CA2050	CP Energy Marketing (US), Inc.
QC1578	DIAGEO CANADA INC.
CA1417	Direct Energy Business, LLC
CA1091	DTE Energy Trading, Inc.
CA1183	Dynegy Moss Landing, LLC
CA1152	E. & J. Gallo Winery
QC2448	Elbow River Marketing Ltd.
QC1384	Énergie Valero Inc.
QC1502	Énergir, s.e.c.
CA1110	Exelon Generation Company, LLC
CA1260	Flyers Energy, LLC

² The term "bid guarantee" refers to "bid guarantee" as described in the California Regulation and "financial guarantee" as defined in the Québec Regulation.







QC1750	Gazifère Inc.
QC1764	Gestion Énergie Québec Inc.
CA1917	Greenleaf Energy Unit 1, LLC
CA1807	Idemitsu Apollo
CA1727	Jaco Oil Company
CA1141	Kern Oil & Refining Company
QC2501	Le Groupe Harnois Inc
QC1730	Les Produits Pétroliers Norcan S.E.N.C
CA1830	Luminus Energy Partners, LLC
CA1104	Macquarie Energy, LLC
CA2645	Mercuria Energy America, Inc.
CA1107	Midway Sunset Cogeneration Company
CA1239	Morgan Stanley Capital Group, Inc.
CA1302	Naftex Operating Company
CA1672	NextEra Energy Marketing, LLC
CA1191	Northern California Power Agency
CA1138	NRG Power Marketing, LLC
CA1046	Pacific Gas and Electric Company
CA2046	Pacific Gas and Electric Company
CA1034	PacifiCorp
CA2106	PBF Energy Western Region, LLC
CA1410	Petro Diamond, Inc.
QC2673	Petro-Francis Inc
CA1279	Phillips 66 Company
CA1595	Pixley Cogen Partners, LLC
CA1304	Portland General Electric Company
CA1505	Powerex Corporation
QC1474	Produits Suncor Énergie S.E.N.C.
CA1204	Rio Tinto Minerals, Inc.
CA1834	River City Petroleum
CA1774	Robinson Oil Supply & Transport, Inc.
CA1102	Royal Bank of Canada
CA1163	Sacramento Municipal Utility District (SMUD)
CA1085	San Diego Gas & Electric Company
CA1760	San Diego Gas and Electric Company
CA1011	San Joaquin Refining Company, Inc.
CA2175	Sempra Gas & Power Marketing, LLC
CA1366	Seneca Resources Corporation
CA1251	Shell Energy North America (US), LP







CA1757	Shiralian Enterprises
CA1054	Signal Hill Petroleum, Inc.
CA1031	Silicon Valley Power (SVP), City of Santa Clara
CA1029	Southern California Edison Company
CA1170	Southern California Gas Company
CA1800	Southern Counties Oil Company, a California Limited
	Partnership
CA1674	Southwest Gas Corporation
CA1921	Statkraft US, LLC
QC1873	Superior Gas Liquids Partnership
CA1172	Surprise Valley Electrification Corporation
CA1165	Tesoro Refining & Marketing Company, LLC
CA1888	The Soco Group, Inc.
CA1419	Union Pacific Railroad Company
CA1598	United States Pipe & Foundry Company, LLC
CA1635	Valero Marketing and Supply Company
CA1135	Vitol, Inc.
QC2174	W.O. Stinson & Son Ltd
CA1229	Walnut Creek Energy, LLC







Explanatory Notes: Qualified Bid Summary Statistics

Current Auction

Total Allowances Available for Sale: Total allowances available, by vintage, for

> purchase in the Current Auction, including allowances consigned by consigning entities and allowances offered for sale by the State of California and the Province of

Québec.

Total Allowances Sold at Auction: Total allowances purchased, by vintage, in

the Current Auction in metric tons.

Total Qualified Bids Divided by Total

Allowances Available for Sale:

Total number of allowances (all vintages) included in all the qualified bids for the Current Auction allowances (regardless of bid price) divided by the total number of Current Auction allowances available in the

auction.

Proportion of Allowances Purchased by Compliance Entities:

The total number of Current Auction allowances (by vintage) purchased in the Current Auction by Compliance Entities divided by the total number of Current Auction allowances sold in the Current Auction. A Compliance Entity is a Covered Entity or Opt-in Covered Entity as defined in California's Cap-and-Trade Regulation or an Emitter as defined in Québec's Cap-and-

Trade Regulation.

Herfindahl-Hirschman Index (HHI): The HHI is a measure of the concentration

of allowances purchased by winning bidders relative to the total sale of Current Auction allowances (regardless of vintage)


in the auction. The percentage of

allowances purchased by each winning bidder is squared and then summed across all winning bidders. The HHI can range up to 10,000, representing 100% of the current vintage allowances purchased by a single

bidder (i.e., 100x100=10,000).







Qualified Bid Price Summary Statistics: Statistics are calculated from all the

qualified bids for the Current Auction allowances (regardless of bid price). All price statistics are shown in USD and CAD.

Qualified Bids: The bids that remain after a qualified

bidder's submitted bids have been

evaluated and reduced to meet all bidding

limitations.

Auction Reserve Price: The minimum acceptable auction bid price

for Current Auction allowances shown in both USD and CAD per metric ton.

Settlement Price: The Current Auction allowance price that

resulted from the auction, in USD and CAD

per metric ton.

Maximum Price: Highest qualified bid price.

Minimum Price: Lowest qualified bid price.

Mean Price: Average qualified bid price calculated as

the sum of the qualified bid prices times the bid allowances at each qualified bid price divided by the sum of all qualified bid

allowances.

Median Price: The price per metric ton calculated so that

50% of the qualified bid prices fall above and 50% fall below the median bid price.

Median Allowance Price: The price per metric ton calculated so that

50% of the qualified bid allowances fall above and 50% fall below the median

allowance price.

Auction Exchange Rate (USD to CAD FX

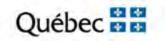
Rate):

The exchange rate in effect for the joint auction that is set the business day prior to the joint auction as the most recently available daily average exchange rate for USD and CAD as published by the Bank of Canada the day before the joint auction.

Advance Auction







The statistics presented in the report for the Advance Auction are computed in the same manner as the statistics computed for the Current Auction. No allowances are consigned by consigning entities to the Advance Auction.





